
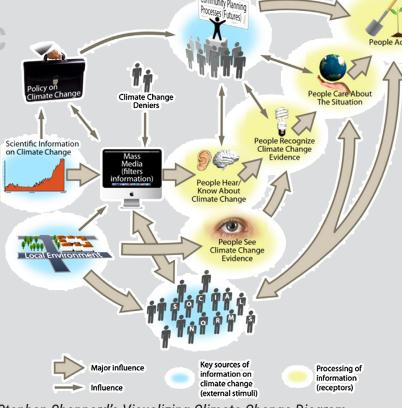
## **INFLUENCING BEHAVIORAL CHANGE**

Mt. Baker Station Area : Staying In Place : BE Studio W18







Alda Sulova's Trash Cans

**KIDETIC Playground** 

Stephen Sheppard's Visualizing Climate Change Diagram

Based on precedent examples of waste visualization (A), energy generating play equipment (B), and climate change communcation methods (C), I am proposing a series of immersive public art interventions throughout Mt. Baker's public realm. These interventions aim to inspire long-term behavioral change toward a more sustainable future by illustrating harmful behaviors and providing simple alternatives.



1:1 representation of trash placed on floor of bus stops made with adhesive decal.

#### **RECOGNIZE ANYTHING?** Take simple steps to reduce your waste


- Take reusable bags, containers, mugs, + bottles when shopping Stop unwanted junk mail + phone books by unsubscribing Sell or donate items you no longer have use for

Utilize city-provided compost + recycling bins

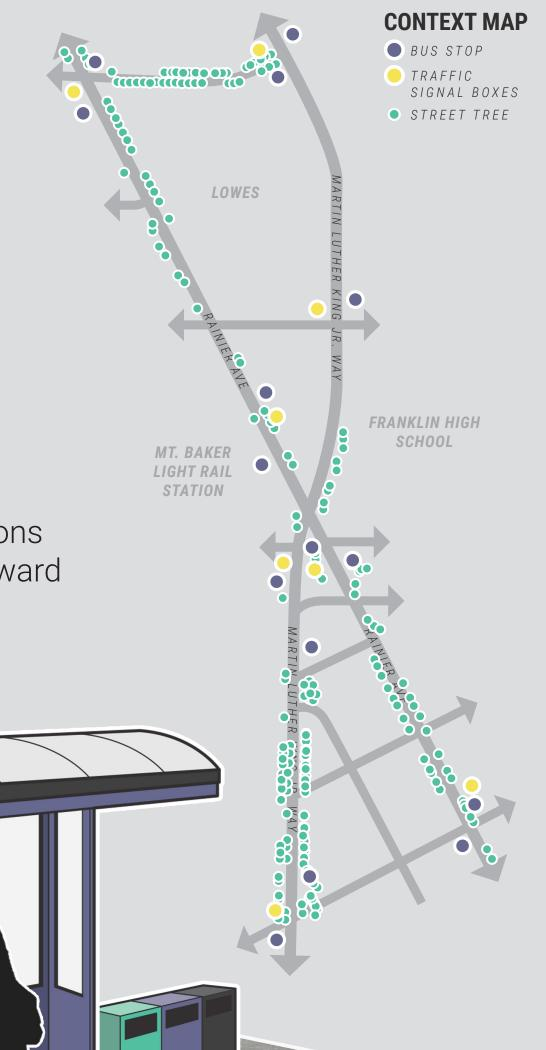
CHARGE YOUR PHONE WHILE YOU WAIT FOR THE BUS!

KING ENERGY TAKES A LOT

ORK... Here are some simple



60



## 2. TRAFFIC SIGNAL BOXES \$2,000

Playground equipment that creates energy and allows users to charge their phones while waiting for the bus. Utilizes traffic signal boxes as space to advertise energy conservation tips.

### **CHARGE YOUR PHONE WHILE YOU WAIT FOR** THE BUS!

### **MAKING ENERGY TAKES A LOT OF WORK...** Here are some simple ways to reduce your energy use:

Turn off the lights when you leave a room Power down your electronics - computers, cell phones, and monitors can draw power even when they're off

Hang dry your clothes whenever possible – it's better for your clothes + your energy bill

electronics, light bubls, + appliances when possible

Visit the City of Seattle website for more energy saving tips!

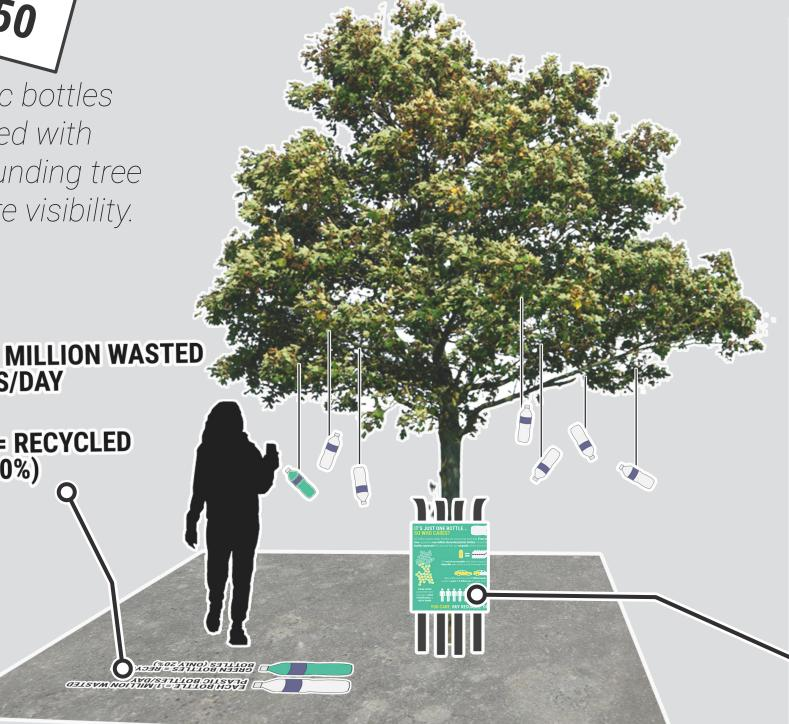
VARIES BASED ON SIGNAL BOX



Immersive re-use of plastic bottles as informational art coupled with interpretive signage surrounding tree and on pavement to ensure visibility.

EACH BOTTLE = 1 MILLION WASTED PLASTIC BOTTLES/DAY





# IT'S JUST ONE BOTTLE... SO WHO CARES?

60 million plastic water bottles are tossed out each day. **Every bottle in this** tree represents one million discarded plastic bottles. In one day. The green bottles represent the amount that get recycled, which is just over 20%.





The **cost of one resusable** water bottle is equal to an **entire pack of** disposable water bottles, saving the average American over \$100/yr



Water bottle production uses **17 billion barrels of oil** annually, enough to **power 1.3 million cars** for a year. That's the population of San Diego.

Energy wasted using bottled water is enough to **power** 190,000 homes, or half of Seattle

It takes as long as **450 years** for a single plastic bottle **to** biodegrade.

YOU CARE. BUY RESUABLE. DRINK TAP.

18'